TEACHER REPORT

Name of Teacher	Leong Wing Lup, Ben
Course	IT2900-Technical Management and Leadership (LECTURE)
Academic Year/Sem	2023/2024 - SEM 1
Department	COMPUTER SCIENCE
Faculty	SCHOOL OF COMPUTING

Raters	Student
Responded	28
Invited	38
Response Ratio	74%

Note:

Class Size = Invited; Response Size = Responded; Response Rate = Response Ratio

A. GUIDELINES FOR INTERPRETING THE REPORT

The teacher evaluation report is for developmental purposes and is meant to help identify strengths and areas for improvement. Please consider the following recommendations that will aid in interpreting the results:

- 1. Examine the report by taking note of patterns in order to consider how best to act on the feedback your students have taken the time to provide. Use the reflection section at the end to reflect upon how you might act on the feedback.
- 2. These evaluations stem from student perception and thus constitute one source of evidence among others as to the quality of your teaching. Any response to the feedback should be based on the most representative results rather than on outlying responses.
- 3. Upon getting a general sense as to what has gone well, and which areas may require attention and improvement, it is important to drill down to the related questions. These questions can help guide future action if feedback from students suggest areas for improvement.
- 4. Keep both the likert scale and written comments in mind while reading through the report. High scores (4+) suggest student consensus indicating a strength. On the other hand, low scores (2-) should be considered as an area that requires immediate developmental focus based on student feedback.

B. NOMINATION FOR TEACHING AWARDS

I would like to nominate Leong Wing Lup, Ben for teaching awards

Comment

- Good prof.

- Passionate

- I really liked the fact that he would ask others for their opinions before sharing his own.

C. STUDENT FEEDBACK SCORES

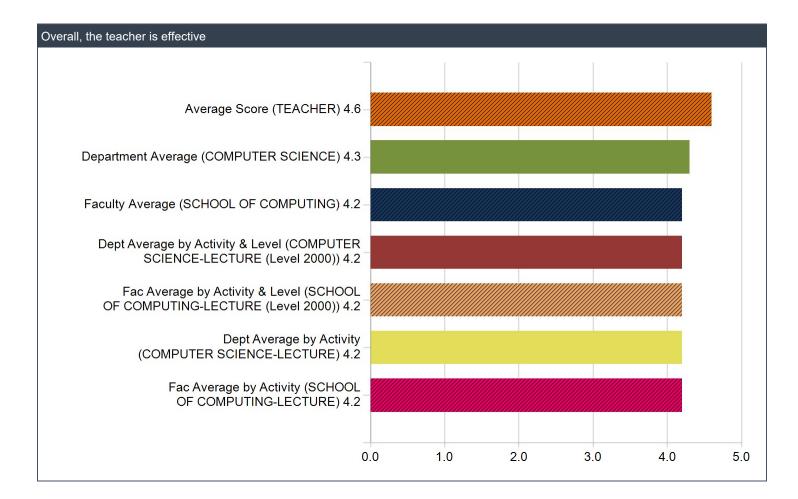
(i) Rating Score

Question	Average Score (TEACHER)		Department Average (COMPUTER SCIENCE)		Faculty Average (SCHOOL OF COMPUTING)	
	Mean	Standard Deviation	Mean	Standard Deviation	Mean	Standard Deviation
Overall, the teacher is effective.	4.6	0.6	4.3	0.8	4.2	0.8

Question	Average Score (TEACHER)	Dept Average by Activity & Level (COMPUTER SCIENCE- LECTURE (Level 2000))	Fac Average by Activity & Level (SCHOOL OF COMPUTING- LECTURE (Level 2000))	Dept Average by Activity (COMPUTER SCIENCE- LECTURE)	Fac Average by Activity (SCHOOL OF COMPUTING- LECTURE)
	Mean	Mean	Mean	Mean	Mean
Overall, the teacher is effective.	4.6	4.2	4.2	4.2	4.2

Response Count

3



Question	Average Score (TEACHER)		Department Average (COMPUTER SCIENCE)		Faculty Average (SCHOOL OF COMPUTING)	
	Mean	Standard Deviation	Mean	Standard Deviation	Mean	Standard Deviation
The teacher has enhanced my thinking ability.	4.7	0.6	4.3	0.8	4.2	0.8
The teacher provided timely and useful feedback.	4.6	0.6	4.2	0.8	4.2	0.8
The teacher has increased my interest in the subject.	4.6	0.6	4.2	0.9	4.2	0.9
Average of Q1-Q3	4.6	0.6	4.2	-	4.2	-

Question	Average Score (TEACHER)	Dept Average by Activity & Level (COMPUTER SCIENCE- LECTURE (Level 2000))	Fac Average by Activity & Level (SCHOOL OF COMPUTING- LECTURE (Level 2000))	Dept Average by Activity (COMPUTER SCIENCE- LECTURE)	Fac Average by Activity (SCHOOL OF COMPUTING- LECTURE)
	Mean	Mean	Mean	Mean	Mean
The teacher has enhanced my thinking ability.	4.7	4.2	4.2	4.2	4.2
The teacher provided timely and useful feedback.	4.6	4.1	4.2	4.2	4.1
The teacher has increased my interest in the subject.	4.6	4.2	4.2	4.2	4.1
Average of Q1-Q3	4.6	4.2	4.2	4.2	4.2

Department Specific Questions

Question		age Score ACHER)	Av (COI	oartment verage MPUTER IENCE)
	Mean	Standard Deviation	Mean	Standard Deviation
The teacher engaged me in useful interactions that have enhanced my learning.	4.6	0.6	4.2	0.8

Question		age Score ACHER)	Department Average (COMPUTER SCIENCE)	
	Mean	Standard Deviation	Mean	Standard Deviation
The teacher's attitude and approach encouraged me to think and work in a creative and independent way.	4.6	0.6	4.2	0.8

Question		age Score ACHER)	Av (COI	oartment verage MPUTER IENCE)
	Mean	Standard Deviation	Mean	Standard Deviation
The teacher cares about student development and learning.	4.6	0.6	4.3	0.8

(ii) Distribution of Responses and Additional Statistics

1. The teacher has enhan	ced my th	ninking ab	ility.		2. The teacher provided	timely and	i useiui iee	uback.	
Strongly Agree (21) Agree (5) Neutral (2) Disagree (0) Strongly Disagree (0) [Total (28)]	1 7% 0% 0%	8%		75%	Strongly Agree (18) Agree (8) Neutral (2) Disagree (0) Strongly Disagree (0) [Total (28)	7% 0% 0%	29%	64%	
	0	50	%	100%		0	50%	6	100%
Statistics				Value	Statistics				Value
Response Count				28	Response Count				28
Mean				4.7	Mean				4.6
Median				5.0	Median				5.0
Mode				5	Mode				5
80th Percentile				5.0	80th Percentile				5.0
				0.0	Chandend Deviation				0.6
Standard Deviation				0.6	Standard Deviation				
Standard Deviation Positive Feedback				0.6 93%	Positive Feedback				93%
	ised my ii	nterest in	the subje	93%		effective.			
Positive Feedback 3. The teacher has increa Strongly Agree (19) Agree (7) Neutral (2) Disagree (0) Strongly Disagree (0)	7%	nterest in 25%		93%	Positive Feedback 4. Overall, the teacher is Strongly Agree (18) Agree (8) Neutral (2) Disagree (0) Strongly Disagree (0)	7% 0% 0%	29%	64%	
Positive Feedback 3. The teacher has increa Strongly Agree (19) Agree (7) Neutral (2) Disagree (0) Strongly Disagree (0) [Total (28)]	7%		68	93% ct.	Positive Feedback 4. Overall, the teacher is Strongly Agree (18) Agree (8) Neutral (2) Disagree (0)	7% 0% 0%	29%		
Positive Feedback 3. The teacher has increa Strongly Agree (19) Agree (7) Neutral (2) Disagree (0) Strongly Disagree (0) [Total (28)]	7% 0% 0%	25%	68	93% ct. 3%	Positive Feedback 4. Overall, the teacher is Strongly Agree (18) Agree (8) Neutral (2) Disagree (0) Strongly Disagree (0)	7% 0% 0%			93%
Positive Feedback 3. The teacher has increa Strongly Agree (19) Agree (7) Neutral (2) Disagree (0) Strongly Disagree (0) [Total (28)]	7% 0% 0%	25%	68	93% ct. 3% 100%	Positive Feedback 4. Overall, the teacher is Strongly Agree (18) Agree (8) Neutral (2) Disagree (0) Strongly Disagree (0) [Total (28)]	7% 0% 0%			93%
Positive Feedback 3. The teacher has increa Strongly Agree (19) Agree (7) Neutral (2) Disagree (0) Strongly Disagree (0) [Total (28)] Statistics	7% 0% 0%	25%	68	93% ct. 3% 100% Value	Positive Feedback4. Overall, the teacher isStrongly Agree (18)Agree (8)Neutral (2)Disagree (0)Strongly Disagree (0)[Total (28)]Statistics	7% 0% 0%			93%
Positive Feedback 3. The teacher has increat Strongly Agree (19) Agree (7) Neutral (2) Disagree (0) Strongly Disagree (0) [Total (28)] Statistics Response Count	7% 0% 0%	25%	68	93% ct. 3% 100% Value 28	Positive Feedback4. Overall, the teacher isStrongly Agree (18)Agree (8)Neutral (2)Disagree (0)Strongly Disagree (0)[Total (28)StatisticsResponse Count	7% 0% 0%			93% 100% Value 28
Positive Feedback 3. The teacher has increa Strongly Agree (19) Agree (7) Neutral (2) Disagree (0) Strongly Disagree (0) [Total (28)] Statistics Response Count Mean	7% 0% 0%	25%	68	93% ct. 3% 100% Value 28 4.6	Positive Feedback 4. Overall, the teacher is Strongly Agree (18) Agree (8) Neutral (2) Disagree (0) Strongly Disagree (0) [Total (28)] Statistics Response Count Mean	7% 0% 0%			93% 100% Value 28 4.6
Positive Feedback 3. The teacher has increa Strongly Agree (19) Agree (7) Neutral (2) Disagree (0) Strongly Disagree (0) [Total (28)] Statistics Response Count Mean Median	7% 0% 0%	25%	68	93% ct. 3% 100% Value 28 4.6 5.0	Positive Feedback 4. Overall, the teacher is Strongly Agree (18) Agree (8) Neutral (2) Disagree (0) Strongly Disagree (0) [Total (28)] Statistics Response Count Mean Median	7% 0% 0%			93% 100% Value 28 4.6 5.0
Positive Feedback 3. The teacher has increa Strongly Agree (19) Agree (7) Neutral (2) Disagree (0) [Total (28)] Statistics Response Count Mean Median Mode	7% 0% 0%	25%	68	93% ct. 3% 100% Value 28 4.6 5.0 5	Positive Feedback 4. Overall, the teacher is Strongly Agree (18) Agree (8) Neutral (2) Disagree (0) Strongly Disagree (0) [Total (28)] Statistics Response Count Mean Median Mode	7% 0% 0%			93% 100% Value 28 4.6 5.0 5

The teacher engaged me in useful interactions that have enhanced my learning.

The teacher engaged me enhanced my learning.	in useful	interactio	ons tha	t have	
Strongly Agree (19) Agree (8) Neutral (1) Disagree (0) Strongly Disagree (0) [Total (28)]	0%	29%)%	68%	100%
	J	50	/%		100%
Statistics					Value
Response Count					28
Mean					4.6
Median					5.0
Mode					5
80th Percentile					5.0
Standard Deviation					0.6
Positive Feedback					96%

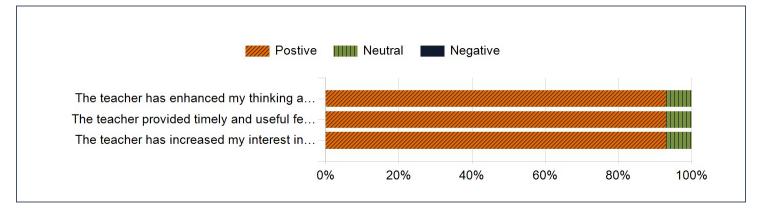
The teacher's attitude and approach encouraged me to think and work in a creative and independent way.

The teacher's attitude and approach encouraged me to think and work in a creative and independent way.								
Strongly Agree (18) Agree (8) Neutral (2) Disagree (0) Strongly Disagree (0) [Total (28)]	0%	29%	9%	4% 10	0%			
Statistics				V	alue			
Response Count					28			
Mean					4.6			
Median					5.0			
Mode					5			
80th Percentile					5.0			
Standard Deviation					0.6			
Positive Feedback				ç	93%			

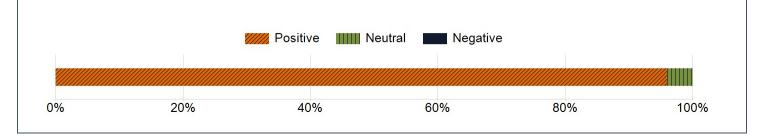
The teacher cares about student development and learning.

The teacher cares about student d	evelopm	ent and	learnir	ıg.
Strongly Agree (19) Agree (7) Neutral (2) 7% Disagree (0) Strongly Disagree (0) [Total (28)] 0	25%	0%	68%	100%
Statistics				Value
Response Count				28
Mean				4.6
Median				5.0
Mode				5
80th Percentile				5.0
Standard Deviation				0.6
Positive Feedback				93%

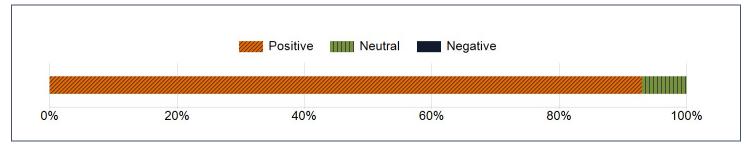
(iii) Scale Distribution of Responses



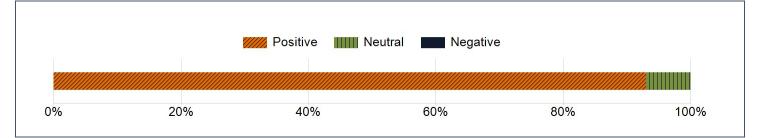
The teacher engaged me in useful interactions that have enhanced my learning.



The teacher's attitude and approach encouraged me to think and work in a creative and independent way.



The teacher cares about student development and learning.



(iv) Rating Scores vs. Gender

Question	М	F	Overall
The teacher has enhanced my thinking ability.	4.6	5.0	4.7
The teacher provided timely and useful feedback.	4.5	4.8	4.6
The teacher has increased my interest in the subject.	4.6	4.8	4.6

D. STRENGTHS

What are Leong Wing Lup, Ben's strengths?

Comments
engaging his students
Very quick, witty Good knowledge and wealth of experiences
Passionate
Prof Ben is a great speaker, his wealth of experience and delivery helps to solidify the ideas taught in class.
Prof Ben Leong is very charismatic, he's able to relate well with students, share experiences and explain various reasonings well
I enjoyed listening to his insights and personal experiences when learning about the different leadership concepts
he thinks very fast and makes his lectures quite engaging
_
Prof Ben is engaging and interesting

E. AREAS FOR IMPROVEMENT

What improvements would you suggest to Leong Wing Lup, Ben?

Comments
nil
NA
nil
cut down on the sexist offhand remarks lol it isnt that funny
-

F. SELF-REFLECTION

- 1. When comparing these results to the previous year's results, what areas have shown improvement?
- 2. What areas remain to be improved and what are the necessary steps / actions to do so?
- 3. Are there colleagues who could potentially guide me?
- 4. Are there issues that require departmental or institutional support?